frida baby® **SOFT SINK BABY BATH**



SINK BACK + RELAX

IT'S EVERYTHING & THE KITCHEN SINK

AWARNING

DROWNING HAZARD: Babies have drowned while using infant bathers.

- NEVER leave your baby unattended
- NEVER leave your baby unattended
- Use **ONLY** in an empty sink. Keep drain open in sink. Do not allow water to pool around the bather.

FALL HAZARD: Babies have suffered head injuries falling from infant bathers.

- Place bather ONLY in a sink of size 18 inches by 16 inches or smaller.
- NEVER lift or carry baby in the product.
- STOP using product when baby starts trying to sit up or has reached 20 lbs, whichever comes first.
- STAY in arm's reach of your baby

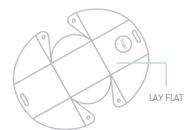
Care + Safety:

Inspect your bather before each use. Discontinue use if there are any rips, tears, loose or missing components, or other defects. This bather is meant to be used in a sink 16 inches by 18 inches or smaller. Do not use if water does not drain or if infants head is not elevated. Test the water temperature before placing the infant in the bather. Water should be between 90F and 100F (32.2C and 37.8C). Only use with adult supervision. This is not a toy.

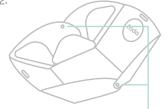
Machine wash cold. Do not bleach. Hang to dry. Do not iron. Do not dry clean.

Easy Set Up

STFP 1:

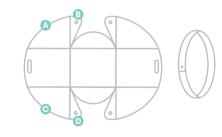


STEP 2:



SNAP BOTH SIDES & YOU'RE READY

Easy Fold, Easy Go



1 INSERT STRAP THROUGH EITHER TOP HOLE & SNAP TO CREATE LOOP



2 PLACE LOGO SIDE DOWN





3 FOLD FLAP A IN + TUCK FLAP B UNDER



1 FOLD FLAP C IN + TUCK FLAP D UNDER ALL



(5) REPEAT STEPS 3 + 4 ON OPPOSITE END



6 FOLD CENTER FLAPS IN



ACCORDION FOLD ENDS TOGETHER



(8) LOOP STRAP AROUND



9 BOOM! YOU'RE READY TO GO

